SOMERSET MANOR



THE ESTATES of CATERBUIRY WOODS 698 Canterbury Drive

If the pinnacle on over two glorious acres of view property, this Ashley built Manor Home is the piece de resistance! Offering a reported 10,262 square feet the architectural detail and dramatic open spaces combine the best of European elegance with the livable advanced state of the art technology we covet today. Enter the circular drive to all the elegance of a volume space accented by sweeping curved staircase, limestone flooring, and crystal chandeliers! From opulent Master Quarters, two story Library, expansive Kitchen-Hearth Room & Four Seasons Room to stocked Pond this home is in everyway the Manor!

ADDRESS: 698 Canterbury Drive SUBURB: Canterbury Woods LOT SIZE: 1.29 for 699, 1.23 for 698 SEMI-ANNUAL TAX: \$5,778.00 EASEMENTS: Of Record RESTRICTIONS: Of Record STYLE: Traditional AGE: 1992 CONSTRUCTION: Brick FOUNDATION: Poured BASEMENT: Full / Finished ROOF: Shingle / Composition EVEN BILLING: \$TBA /mth HEAT: Gas / Forced Air COOLING: Central Air ELEM: R.C. Hinsdale HS: Scott High PElem: Choice PHigh: Choice WATER: Public SEWER: Public

One Place: 985-1111 #52066

Quoting: \$2,495,000


MLS#343635




Exclusively Represented By: Gail S. Coughlin Voice Mail: 247-6731 Home: 871-6885 Mobile: 604-1731 Photos available at: www.gcoughlin.com




COLDWELL BANKER WEST SHELL OWNED & OPERATED BY NRT, INC.



The Pinnacle









Exquisite European Entry







Crystal Limestone and Polished Inlaid Hardwood!







As a Library is Meant to Be!



For the Gourmet!









Views abound in Hearth Room and Four Seasons Room









Remarkable Master Quarters





Entertainment has never been Easier!



